HARRIS COUNTY DEPARTMENT OF EDUCATION And HCDE PUBLIC FACILITY CORPORATION

Monthly Investment Report

At September 30, 2014 (unaudited)

Click below for a 1 minute Briefing http://www.showme.com/sh/?h=oOz19RA



MONTHLY INVESTMENT REPORT (unaudited) PURPOSE OF REPORT

State compliance with state law, HCDE policy and investment strategy.

Texas Government Code, Section 2256, Public Funds Investment Act; and

HCDE CDA (LEGAL) and CDA (LOCAL), Other Revenues: Investments

Describe investment position at report date.

HCDE Portfolio by Investment Type

PFC Portfolio by Investment Type

State account or fund for each investment asset.2

HCDE Investment Earnings Reports

PFC Investment Earnings Reports

State book and market value for each investment asset at beginning and end of the period [quarter].

HCDE Inventory Report

PFC Inventory Report

 Present a summary statement for each pooled fund group, including beginning market value; additions and changes to market value during the period [quarter]; and ending market value.

HCDE Inventory Report


PFC Inventory Report



MONTHLY INVESTMENT REPORT (unaudited) INVESTMENTS BY FUND BY TYPE at September 30, 2014

INVESTMENT TYPE	(a) GENERAL FUND	(b) RETIREMENT LEAVE FUND	(c) AGENCY FUNDS	(d) TOTAL HCDE (a) + (b) + (c)	(e) PUBLIC FACILITY CORP	(f) TOTAL FUNDS (d) + (e)
Lone Star						
Investment Pool	502,193	-	_	502,193	0	502,193
TexPool						
Investment Pool	2,528,802	866,236	_	3,395,038	O	3,395,038
TexSTAR						
Investment Pool	16,890,881	-	_	16,890,881	0	16,890,881
Bank-Cash	3,593,643	-	33,558	3,627,201	1,021,733	4,648,934
Totals:	\$23,515,519	866,236	33,558	24,415,313	1,021,733	25,437,046

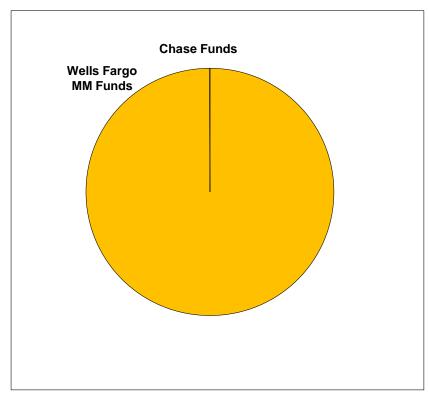
MONTHLY INVESTMENT REPORT (unaudited) HCDE Portfolio by Investment Type at September 30, 2014



HCDE					
INVESTMENT TYPE	AMT INVESTED	% OF TOTAL			
Bank Money Market Fund Sweep	3,627,201	14%			
Investment Pools	\$ 20,788,112	86%			

MONTHLY INVESTMENT REPORT (unaudited) HCDE Portfolio by Investment Type at September 30, 2014

\$1,021,733



HCDE PFC				
INVESTMENT TYPE	AMT INVESTED	% OF TOTAL		
Bank Money Market Fund Sweep	\$1,021,733	100%		

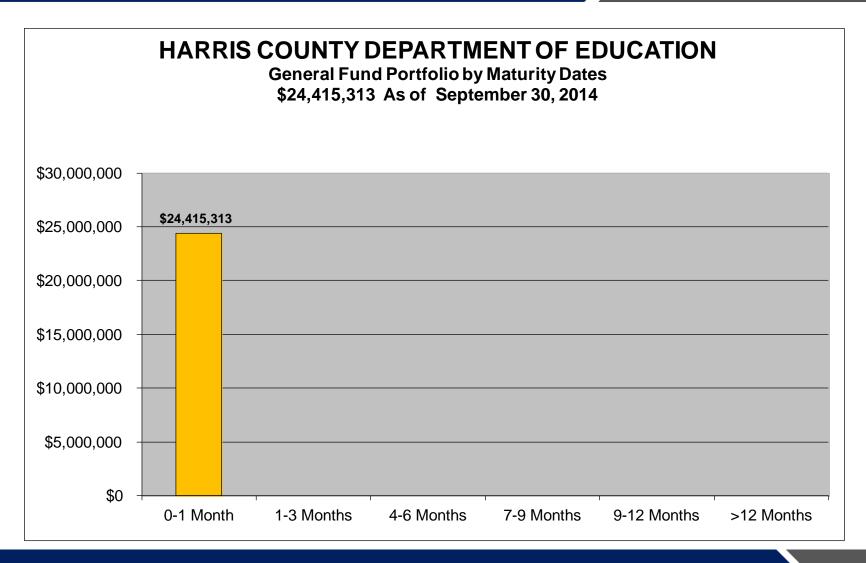
MONTHLY INVESTMENT REPORT (unaudited) Investment Portfolio Comparison

September 30, 2013 vs. September 30, 2014

	2014	2015	\$ CHANGE FROM A YEAR AGO *	% CHANGE FROM A YEAR AGO
HCDE:				
Lone Star Inv. Pool	501,994	502,193	\$199	0%
TexSTAR Inv. Pool	12,152,111	16,890,881	\$4,738,771	39%
TexPool Inv. Pool	3,393,896	3,395,038	\$1,142	0%
Bank – Sweep & Checking	\$4,180,150	3,627,201	(\$552,948)	-13%
Totals:	20,228,149	\$24,415,313	\$4,187,164	21%
HCDE PUBLIC FACILITY CORPORATION:	1,021,733	1,021,733	(0)	0%
Totals:	\$ 21,249,882	\$ 25,437,046	\$ 4,187,164	20%

^{*} Note: This column is the comparison of the portfolio from one year ago to this year. The change represents the net additions, deletions, or withdrawals for the period.

MONTHLY INVESTMENT REPORT (unaudited)



MONTHLY INVESTMENT REPORT (unaudited) HCDE Portfolio by Investment Type at September 30, 2014

HCDE: Book Value	\$24.44E.242
■ Market Value	\$24,415,313 \$24,415,313
■ Unrealized Gain/(Loss) *	(\$0)
Fiscal Year-to-Date Earnings, HCDE Funds:	\$563
HCDE PFC: ■ Book Value	\$1,021,733
■ Market Value	\$1,021,733
Unrealized Gain/(Loss) *	(\$0)
Fiscal Year-to-Date Earnings, HCDE PFC Funds:	\$0

^{*} The loss will not be realized if HCDE holds investments until maturity.

MONTHLY INVESTMENT REPORT (unaudited) Summary Report at September 30, 2014

Beginning Book Value	\$25,602,179
Beginning Market Value	\$25,602,179
Beginning Weighted Average to	
Maturity	1 Day
Ending Book Value	\$24,415,313
Ending Market Value	\$24,415,313
Earnings for Period	\$563
Change in Book Value	(\$1,186,866)
Change in Market Value	(\$1,186,866)
Ending Weighted Average to Maturity	1 Day
Period Average Yield	0.034%
Period Average Benchmark **	0.015%

MONTHLY INVESTMENT REPORT (unaudited) Investment Interest Rates and Yields Earned FY2013-14 Compared to FY2014-15

	BANK %		BANK %		INV POOLS %		U S AGENCIES %		COMM PAPER %	
	FY14	FY15	FY14	FY15	FY14	FY15	FY14	FY15		
SEP	.10	-	.0406	.0205	-	-	-	-		
OCT	-	-	.0407	-	-	-	-	-		
NOV	•	ı	.0406	1	-	-	-	-		
DEC	•	ı	.0304	1	-	-	-	-		
JAN	ı	ı	.0304	1	-	-	-	-		
FEB	ı	ı	.02803	ı	-	-	-	-		
MAR	-	-	.0304	-	-	-	-	-		
APR	-	-	.0204	-	-	-	-	-		
MAY	-	-	.0204	-	-	-	-	-		
JUN	-	-	.0305	-	-	-	-	-		
JUL	-	-	.0305	-		-	-			
AUG	-	-	.0305	-	-	-	-	-		

Q&A

- ***
- I certify that the foregoing information is true and accurate to the best of my knowledge.
 - /s/ Jesus Amezcua, CPA, Assistant Superintendent
 - /s/ Rosa Maria Torres, RTSBA, Chief Accounting Officer
 - /s/ Teresa Coronado, Budget Analyst
- /s/ John Weber, Accounting, Reporting and Compliance

